

VARIABLE SPEED DRIVE, VLB3... TYPE, THREE-PHASE SUPPLY 400-480VAC 50/60HZ. EMC SUPPRESSOR BUILT-IN, CAT. C2, 5.5KW



Product designation			Variable speed
· ·			drives
Product type designation			VLB3
General characteristics			400 400 440
Rated power supply voltage			400480VAC 50/60Hz
Rated output voltage		VAC	Three-phase 0 480VAC 0-599Hz
Rated output current		Α	13
Rated output power		kW	5.5
Rated output power		HP	7.5 (Heavy load) / 10 (Standard load)
EMC filter			Built-in EMC suppressor cat. C2
Communication port			RS485, Modbus- RTU
Technical features			
Input type			Three-phase
Rated mains voltage		VAC	400480
Operating mains voltage range		VAC	340528
Rated mains frequency		Hz	50/60
Operating mains frequency range		Hz	4565
Rated mains current without mains choke			17.2 (heavy load) / 18.3 (standard load)
Rated mains current with mains choke			12.4 (heavy load) / 14.5 (standard load)
Output type			Three-phase
Output voltage range		VAC	0480
Output frequency range		Hz	0599
Current overload		%/s	150% for 60s; 200% for 3s
Apparent output power			8.7 (heavy load) / 10.5 (standard load)
Power loss			4kHz: 145W (heavy load) / 173 (standard load)
Brake chopper			Yes
Switching frequency			216kHz
Max motor cable length			_
Shielded	Without EMC category	m	100





VARIABLE SPEED DRIVE, VLB3... TYPE, THREE-PHASE SUPPLY 400-480VAC 50/60HZ. EMC SUPPRESSOR BUILT-IN, CAT. C2, 5.5KW

	Category C1	m	3
	Category C2	m	20
	Category C3	m	35
Unshielded			_
	Without EMC category	m	200
Functions			
			V/f linear,
			quadratic torque,
			sensorless vector control,
			ECO mode,
			servo control with
			encoder
Motor control modes			feedback,
			multipoint V/f
			curve, V/f closed loop control with
			encoder
			feedback, torque
			setpoint,
			sensorless
			External
			potentiometer
			010kΩ Voltage
			signals: 0… 10VDC or -10…
			+10VDC Current
Cross directions of crossis			signals: 0/4
Speed reference signals			20mA Buttons on
			front keyboard
			Door-mount
			installation kit 15 preset speeds
			via digital inputs
			Motor potentiom
3-wire control			Yes
S-shape curves			Yes
Slip compensation			Yes
Flying restart			Yes
Access to DC bus			Yes
DC braking			Yes
DC injection at start			Yes
PID control			Yes, with sleep
- Control			and rinse function
Sequencer (programmable frequency/time cycles)			Yes
Preset speeds			Yes
Motorpotentiometer			Yes
Different parameter configuration sets			Yes
Parameters changeover function			Yes
Favorite parameters menu			Yes
Autotuning			No
Safe torque Off (STO) safety function			Optional
PTC probe input			Yes





ENERGY AND AUTOMATION

VARIABLE SPEED DRIVE, VLB3... TYPE, THREE-PHASE SUPPLY 400-480VAC 50/60HZ. EMC SUPPRESSOR BUILT-IN, CAT. C2, 5.5KW

	Overcurrent
	Output short
	circuit and
	earth/ground
Destantiana	leakage
Protections	Overvoltage
	Undervoltage
	Phase loss Motor
	heat overload
	(i2t) Overspeed
	Speed reverse
	Multi-pump PID
	control (1 main
	pump frequency
Special funct.	regulated + 2
oposiai ranon	auxiliary pumps
	activated in direct
	mode in case of
	necessity)
Input and Output Number of digital input	Nr. 5
Number of digital input	Selectable PNP
Digital input type	or NPN logic
Number of digital output	Nr. 2
	1 relay output
	with changeover
Digital output arrangement	contact (C/O-
	SPDT) + 1 digital
	output
	Relay output: 3A
Output contacts ratings	250VAC Digital
Output contacts ratings	output: 100mA
	max 30VDC
Number of analog input	Nr. 2
	Configurable
	0/210VDC,
Analog input type	-10+10VDC,
	05VDC, 0/4
	20mA
Number of analog output	Nr. 1
	configurable as
	010VDC, 0
Analog output type	5VDC, 2
	10VDC, 0/4
	20mA
Ambient conditions	
Temperature On a setting a temperature	
Operating temperature	min 90 40
	min °C -10
	max °C +55



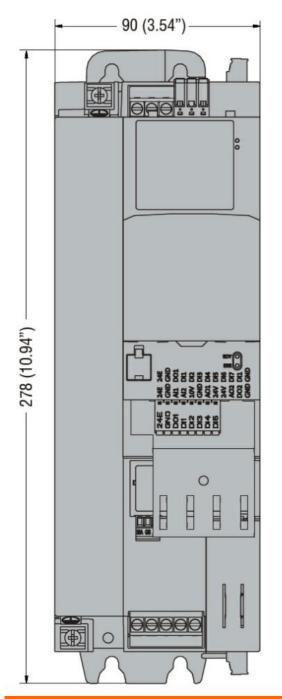


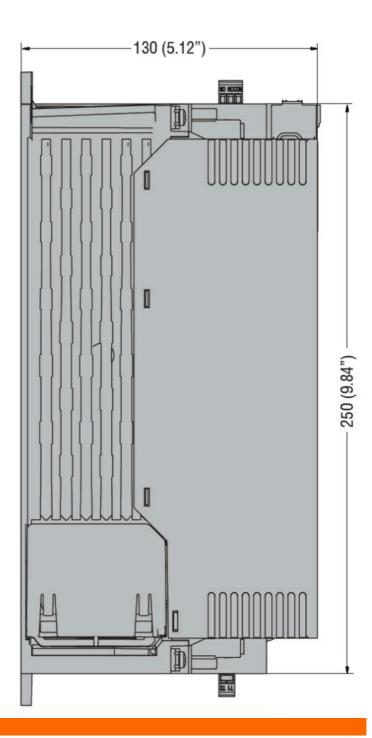
VARIABLE SPEED DRIVE, VLB3... TYPE, THREE-PHASE SUPPLY 400-480VAC 50/60HZ. EMC SUPPRESSOR BUILT-IN, CAT. C2, 5.5KW

	Current derating		switching frequency 2 or 4kHz: 2.5%/°C over 45°C switching frequency 8 or 16kHz: 2.5%/°C over 40°C
Storage temperature			
	min	°C	-25
	max	°C	+60
Relative humidity		%	595% (with no condensing)
Max altitude		m	4000m (over 1000m derate the rated current by 5%/1000m)
Maximum Pollution degree			2
Overvoltage category			III up to 2000m altitude (II above 2000m)
Housing			
Installation position			Vertical
IP degree of protection			IP20
Dimensions (W x H x D)		mm	90 x 278 x 130
Weight		Kg	2.45
Dimensions			

ENERGY AND AUTOMATION

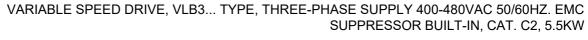
VARIABLE SPEED DRIVE, VLB3... TYPE, THREE-PHASE SUPPLY 400-480VAC 50/60HZ. EMC SUPPRESSOR BUILT-IN, CAT. C2, 5.5KW

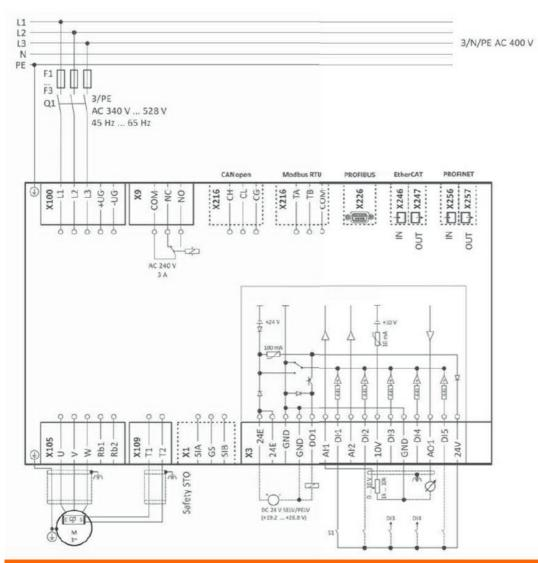




Wiring diagrams

ENERGY AND AUTOMATION





Certifications and compliance

Compliance

CSA 22.2 n°274 EN 61800-5-1

UL61800-5-1

Certificates

CSA

cULus

EAC

RCM

ETIM classification

ETIM 8.0

EC001857 -Frequency converter =< 1 kV